

Airhub - Aviation Centre of Excellence

EASA Approved Aviation Training Organisation





Strategically great location

MODERN & COSMOPOLITAN

- Hundreds of international companies have moved their service centers and manufacturing plants to Lithuania
- Vilnius is home to people of 128 different ethnicities (making 1/3 of city's population)
- Most people are tech-savvy and well educated (53% of population with higher education)

COSY & COMPACT

- Capital city Vilnius has only 0.5 million population
- Well-developed and easy-to-use local transport system


SAFE


- No terrorism threat (no cases so far)
- Very low probability of natural disasters
- Friendly and helpful people
- High quality medical service (free of charge in case of emergencies)

QUALITY OF LIFE FOR AFFORDABLE PRICE

- Living and other costs in Vilnius are relatively low (as compared to other EU capitals)
- Lots of free cultural and sports events
- Free public Wi-Fi basically everywhere

Why Lithuania





Facilities and training equipment









DA40 / DA42 Aircrafts

FNPT II Simulator

Vilnius Airfield

Airhub ATO location

- GARMIN 1000 Glass cockpit
- SE/ME Piston Engine Aircraft
- Super low fuel consumption
- Superb visibility
- 4-seater

- EASA CS-FSTD(A) Issue 2 FNPT II with MCC
- Diamond DA40-NG & Diamond DA42-VI
- Flight and Navigation Displays: GARMIN 1000 NXi, GPS, NAV (with GFC700 AFCS)
- Real Aircraft cockpit, furnishing and controls

- 3 hangars for use
- Briefing rooms
- Cafeteria
- Surrounded by nature

- · Located in Vilnius, Lithuania
- Walking distance to Vilnius international airport
- ~6 km to Vilnius old town
- · All training facilities under one roof


Common use areas





Classrooms






Flight bases - Growing and expanding



Lithuania



Larnaca Airport in Cyprus

Our Training programmes:

ATPL Integrated

Modular Training

MCC

Type Rating

Base Training

Line Training





Brand New Fleet and Facilities

Fleet:

→ 2 x DA40 Aircrafts

➤ DA42 Aircraft

Simulators:

- > FNPT II MCC Simulator
- ➤ A320 CEO/NEO FFS
- → B737 NG FFS
- → B737 MAX FFS







Supported by:







SERVICES WE PROVIDE



ACMI LEASE

Long-term and short-term ACMI lease

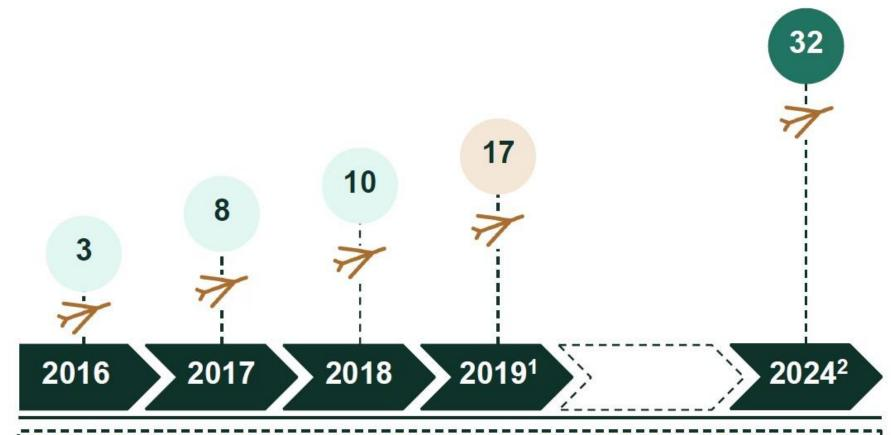


CHARTER FLIGHTS

Full charter service provider



FLEET GROWTH



GetJet will continue its fleet expansion efforts to a target fleet of 30-35 aircraft, by integrating in-demand narrowbody and widebody aircraft while simultaneously phasing in Boeing 737 NGs to replace the Classics as part of a broader initiative to modernize its product line, enhance efficiency and maximize profitability



ROUTE MAP

2018 2019 - Base: WAW, YUL, AMS, TUN, HEL, VNO, CMN, ♦ – Base: MLA, CGN, VNO, DRS, HEL, BGY, TUN, DJE, MLA, KEF, LGW, MRS, HRG MIR, KTW, HAM, AAL

2019, Vilnius www.getjet.aero



GETJET CLIENTS





































Will you find the balance?









How to become a pilot?





Assesement

- > Psychometric evaluation
- ➤ English, Mathematics, Physics
- ➤ Cognitive abilities
- → Interview
- > Interview with an airline







Medical

EASA 1st Class Medical Certificate

Documents required for medical:

- > Transcript from a family doctor
- > Transcript from psychiatrist
- > Transcript from narcologist









The Psychometrics Assessment is a simple analysis of your character, which requires no preparation. We will evaluate whether your temperament and nature match the profession of a pilot.

Do you want some advice? Do not try to act like someone else – just be yourself, and do not overthink it.









The Skill Test examines and measures your sensory and motor skills, as well as your ability to multitask and think logically.

During the test you will have to complete distinct tasks, which will include memory recall, orientation in space, spatial awareness, understanding physics and mathematics, and other subjects.

We definitely recommend practising with an IQ test or two, to prepare for some of the assignments!









During an English Test we will rate how advanced your speaking, grammar and vocabulary skills are. Do not worry if your aviation dictionary is rusty, as it will be our job to help you improve.









The last stage is an Interview, during which we will discuss your assessment results and will expect to hear about your motivation to become a pilot.









- Step No. 1 Filling the application. Ones the application is approved you are invited to the assessment.
- Step No. 2 Payment for the assessment. Airhub personnel send you the invoice for the assessment. Ones the invoice is paid, money received you are registered for the Flight School Assessment.
- Step No. 3 Create an account at Mollymawk Psychometrics. Complete your registration and order test packages using "bonus codes" that Airhub personnel will send to you with detailed Mollymawk psychometrics instructions. Order your test packages minimum one week before your final assessment.
- Step No. 4 Preparation for Mollymawk Psychometrics assessment. Ones your final assessment date is approved you should start your preparation for the Mollymawk Psychometrics assessment.
- Step No. 5 Assessment Center. You should demonstrate your best performance and just let us know you better when the assessment day come.





Assessment center takes two days:

Day 1 – Mollymawk Psychometric test, that takes approx. 3 hours and personality test that takes approx. 1 hour.

Day 2 – Competence based Interview, that takes 1-1,5 hour.

- Step No. 6 Acceptance decision. Ones all the assessment stages are completed you will be informed about the final decision.
- Step No. 7 Training program agreement.



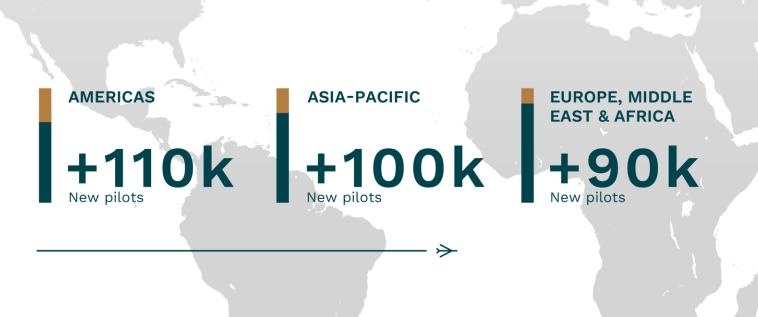


ATPL Integrated Course Content

Program	ATPL THEORY	ATPL EXAMS	VFR/NVFR	IFR		UPTR		MEP		мсс	
				FNPT	SEP	THEORY	A/C	FSTD	MEP	THEORY	FNPT
Training hours	750	15	85	37	59	5	3	8	3	25	15
Timeline	0 - 9 month	9 - 12 month	12 - 20 month							20 - 21 month	



Pilots Needed Over the Next 10 Years

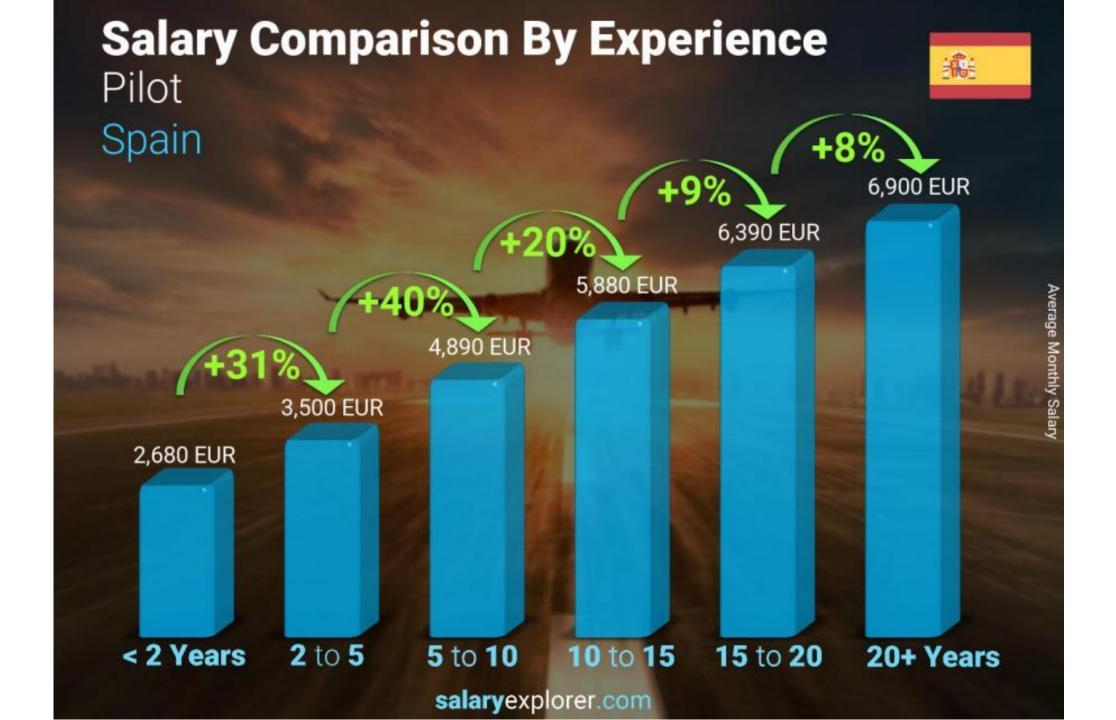






Pilot Outlook by Region





Become GetJet Airlines cadet

ATPL integrated

Type rating

Base training

Line training





Commercial proposal for "from ZERO to HERO" training:

Duration: ~24 months to get ATPL frozen

Training and learning material, licensing and examination fees, ICAO English examination, uniform, fuel, landing fees.

Accommodation, transportation and other supportive services if required.

Outcome: EASA CPL license (ATPL *frozen*)

Type Rating Qualification Line Training (200 hours)

Price: 69.000 Euros

Get in touch at:

apply@airhub.aero

+37065816063

Visit Airhub.aero